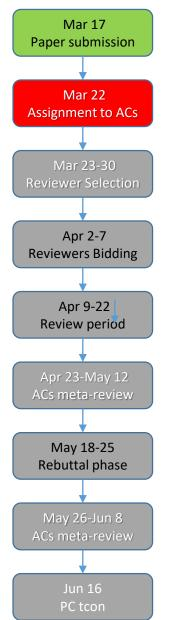


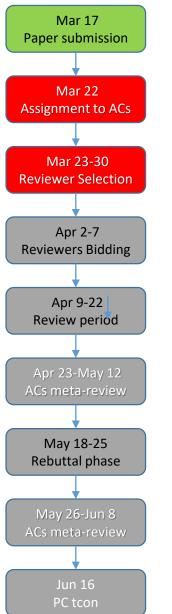
Mar 17: Paper submission

- Papers will be screened for length and inclusion of author information above abstract.
- We will desk reject any that do not satisfy requirements



Mar 22: Assignment to ACs

- Assignments will be based on TPMS and relevance information
- Check assignments and flag any problems to PC
 - Format violations
 - Not in area of expertise
 - Conflict of Interest

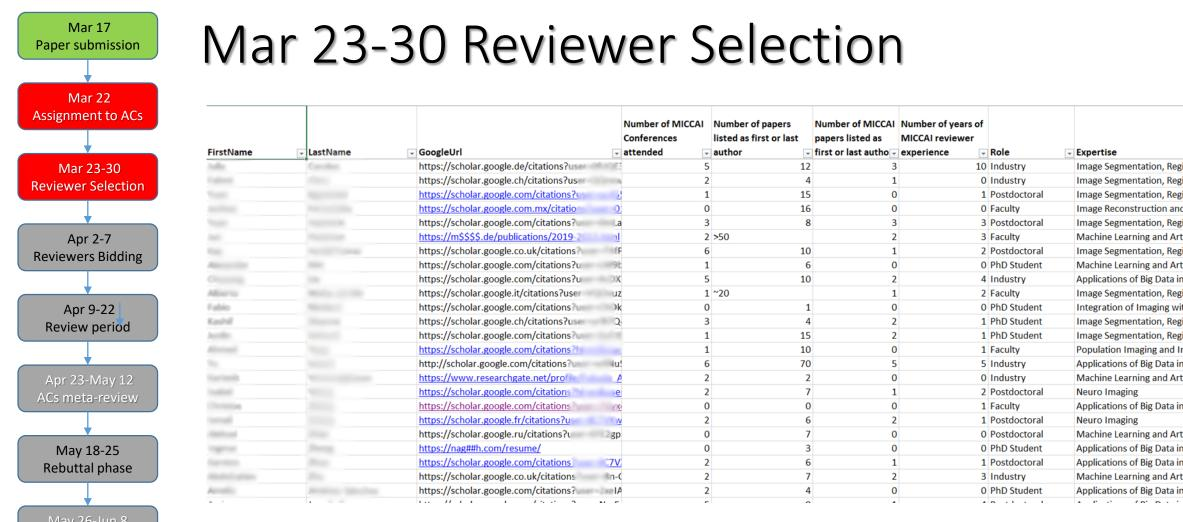


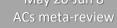
Mar 23-30 Reviewer Selection

- Each paper will need 3 reviewers BUT need to suggest at least 9-15 reviewers per paper to achieve this
- Each reviewer will be asked to review 6 papers so try not to overload favorite reviewers

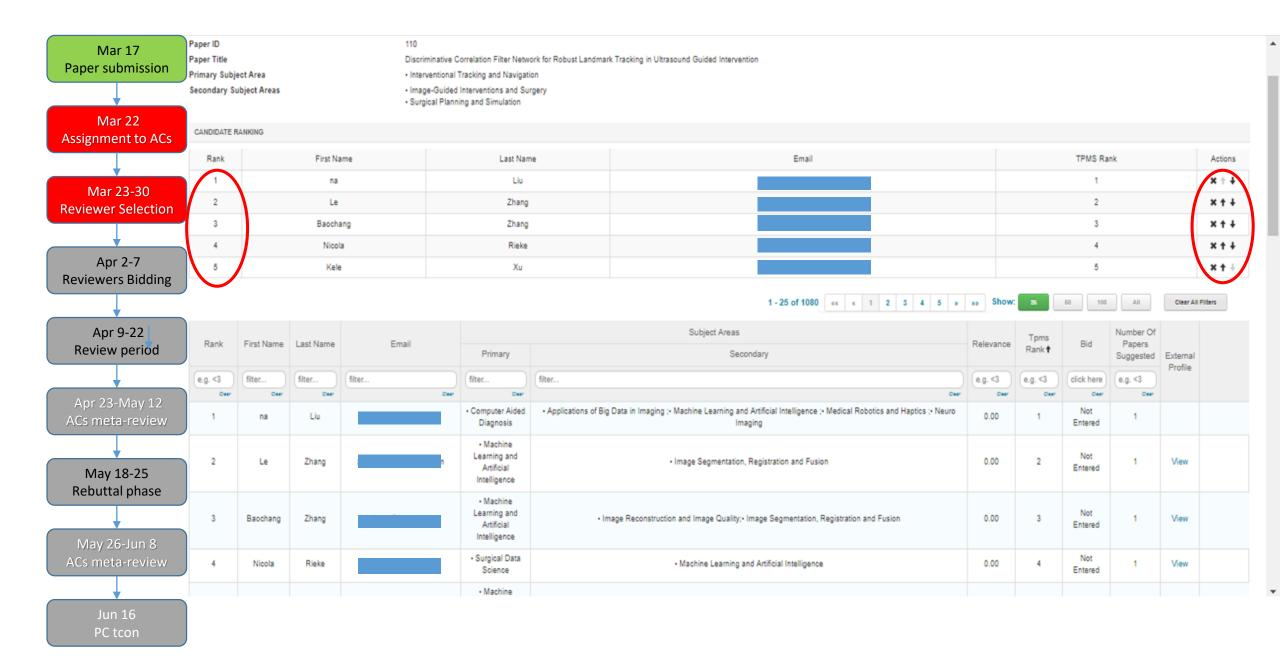
Mar 22	Submiss	sions Reviewers				Select Your Role Meta-Reviewer - MICCAI2019 -										
iment to ACs		eviewer Console	uctions							1 - 25 0	125 ac a 1 5 55	Show: 25 60	100 All	Class	All Filters	Actions -
ar 23-30 er Selection	Paper ID 🕇	Title	Region	Su	bject Areas	Suggestions	Review			1-250	Meta-Reviewers	Meta-Review		Please State Your Role/Position (Not Visible To Authors)		
pr 2-7 vers Bidding				Primary	Secondary		Reviewers	Assigned	Completed	% Completed			Discussion & Feedback	Min Ma	ax Avg	Spread Action
	e.g. <3	filter	filter	filter Ceer	filter		filter	e.g. <3 Ceer	e.g. <3 Cear	e.g. <3	filter	click here		e.j e.	.g e.(e.g. <
9-22 period	110	Discriminative Correlation Filter Network for Robust Landmark Tracking in Ultrasound Guided Intervention © Download Show Asstact		Interventional Tracking and Navigation	Image-Guided Interventions and Surgery: Surgical Planning and Simulation			0	0	0%	Meta-Reviewer MetaReviewer #2 👼	/D: Meta-Reviewer #2 & Enter Meta-Review	RAI Meta-Reviews Status: Awaiting Decision		dit Sugger	
lay 12 review	474	Concept-Centric Visual Turing Tests for Method Validation Show Abstract ODownload		Other	Machine Learning and Artificial Intelligence			0	0	0%	Meta-Reviewer MetaReviewer #2 👼	ID: Meta-Reviewer #2	■ All Meta-Reviews Status: Awaiting Decision	Edit Assignments Email Senior Meta-Rev Email Reviewers		or Meta-Reviewer
25 hase	545	Vessel Structure and Circulation Descriptor for Diabetic Retinopathy Show Asstact ODownload		Other	Computational Anatomy and Physiology ; • Computer Aided Diagnosis			0	0	0%	Meta-Reviewer MetaReviewer #2 👼	ID: Meta-Reviewer #2 & Enter Meta-Review	RAI Meta-Reviews Status: Awaiting Decision			More
un 8 eview	664	Localization of Lumbar and Thoracic Vertebrae in 3D CT Images by Combining Deep Reinforcement Learning with Imitation Learning @Download Show Addred		Other	Machine Learning and Artificial Intelligence			0	0	0%	Meta-Reviewer MetaReviewer #2 👼	ID: Meta-Reviewer #2 & Enter Meta-Review	All Meta-Reviews Status: Awaiting Decision			More
	668	Localized Statistical Deformation Model Using Multi- organ Shape Features Show Aetact O Download		Interventional Tracking and Navigation	 Image-Guided Interventions and Surgery 			0	0	0%	Meta-Reviewer MetaReviewer #2 @	ID: Meta-Reviewer #2	■ All Meta-Reviews Status: Awaiting Decision			More

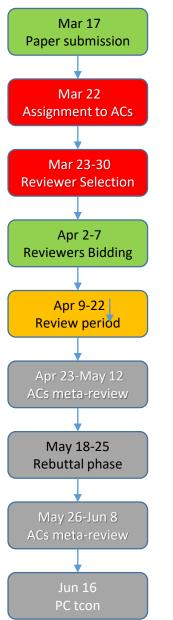
aper submission	Edit Sugg	gestions											
+	SUBMISSION DE	TAILS											
signment to ACs	ent to ACs Paper Title Primary Subject Area Secondary Subject Areas			110 Discriminative Correlation Filter Network for Robust Landmark Tracking in Ultrasound Guided Intervention • Interventional Tracking and Navigation • Image-Guided Interventions and Surgery • Surgical Planning and Simulation									
viewer Selection						1 - 25 of 1080 ex x 1 2 3 4	5 8 88	Show: 🞫	50 1	All 00	Clear All	Filters	
Apr 2-7	Rank	First Name	Last Name	Email	Primary	Subject Areas Secondary	Relevance	Tpms Rank	Bid	Number Of Papers Suggested	External		
viewers Bidding	e.g. <3 Our	filter	filter	(filter	filter	(fiter	e.g. <3 Cer	e.g. <3 Cwr	click here	e.g. <3	Profile		
Apr 9-22 Review period					Machine Learning and Artificial Intelligence	Surgical Skill and Work Flow Analysis	0.00	704	Not Entered	0	View	Ad	
Apr 23-May 12					Machine Learning and Artificial Intelligence	Computer Aided Diagnosis ;- Image Reconstruction and Image Quality;- Image Segmentation, Registration and Fusion ;- Medical Robotics and Haptics	0.00	185	Not Entered	0	View	Ad	
Cs meta-review					Image Segmentation, Registration and Fusion	Machine Learning and Artificial Intelligence :- Neuro Imaging	0.00	249	Not Entered	0	View	Ad	
May 18-25 Rebuttal phase					Image Segmentation, Registration and Fusion	Image Reconstruction and Image Quality	0.00	940	Not Entered	0		Ad	
♦ May 26-Jun 8 Cs meta-review					Computer Aided Diagnosis	Image Segmentation, Registration and Fusion :• Machine Learning and Artificial Intelligence :• Microscopy and Histology Image Analysis :• Visualisation in Biomedical Imaging	0.00	717	Not Entered	0	View	Ad	
estillettertew					Optical and Photo-	Image Reconstruction and Image Quality:- Image Segmentation, Registration and Fusion Machine Learning and Artificial Intelligence - Visualisation in Biomedical Imagina	0.00	928	Not Entered	0	View	Ad	





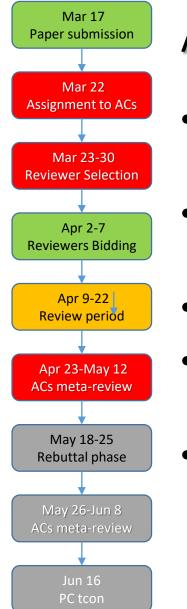
Jun 16 PC tcon





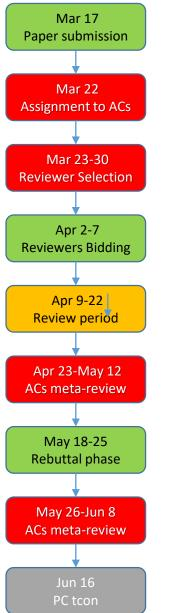
Apr 9-22: Review period

- Once the bidding process is over and the reviewers have been assigned your role is to check the quality of reviews as they are submitted and to communicate with the reviewers if the review quality is low or the reviews are inappropriate.
- Reviewers can be emailed from the CMT
- Don't forget that the reviewer you are emailing will need to know which paper you are referring to as they may also be providing reviews to other ACs!
- E-mails to remind reviewers about the deadlines will be sent by the program committee centrally



Apr 23-May 12: ACs meta-review

- Once all of the reviews are in, you will need to provide metareviews
- Summarize key strengths and weaknesses identified by reviewers
- Select provisional accept/ reject or rebuttal
- Identify any questions/points that need to be specifically addressed in rebuttal
- Identify any outstanding reviews



May 26-Jun 8: ACs meta-review

- ACs will be assigned an additional 20 papers to assess in addition to their original assignments
- You will be able to access the newly assigned papers and reviews before the end of the rebuttal phase but do not score the paper until the rebuttal phase is over
- You are not required to write a meta-review unless your score diverges from the majority of the reviewers
- You should also revisit your initial papers and change the rebuttal recommendation to accept or reject. Please modify the meta-review if necessary in light of the rebuttal

